Erasmus +



#### **Erasmus-Schedule Module 5**

**Art-Project: Creating our Peace Memorial** 

11 March, 2018 – 17 March, 2018

Dagmar Bieniek, Goetheschule Essen

## What is our Peace Memorial going to be like?


- environment of ca. 100 plaster cube objects (each cube 7cmx7cmx7cm big)
- 50 plaster cubes combined with red poppies
   (= symbols of hope)
- 50 plaster cubes combined with individual symbols of destruction or memory

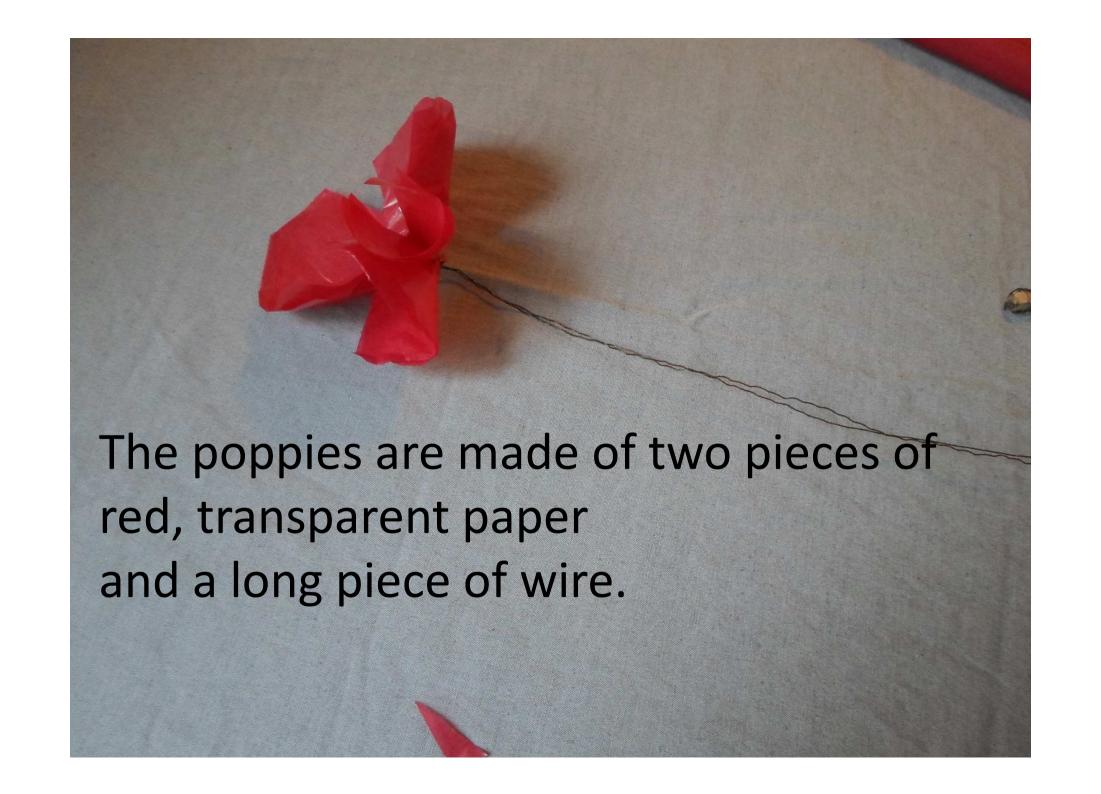
Everybody is going to build one cube of hope and one cube of destruction or memory. So you first have to find a symbol of destruction or memory you can combine with the cube.

#### Creating our Peace Memorial

- Step 1: Producing the poppies (symbol of hope)
- Step 2: Collecting material (symbols of destruction and memory)
- Step 3: Making the individual objects: combination of the symbols with the plaster cubes
- Step 4: Putting everything together:
  Presenting our work as an environment







## Step 2: Collecting material - symbols of destruction or memory

#### Material associated with destruction:

broken glass, broken mirror, pieces of broken stones, old wires, rusty nails, old wood, twisted knife, spoon, fork,.....

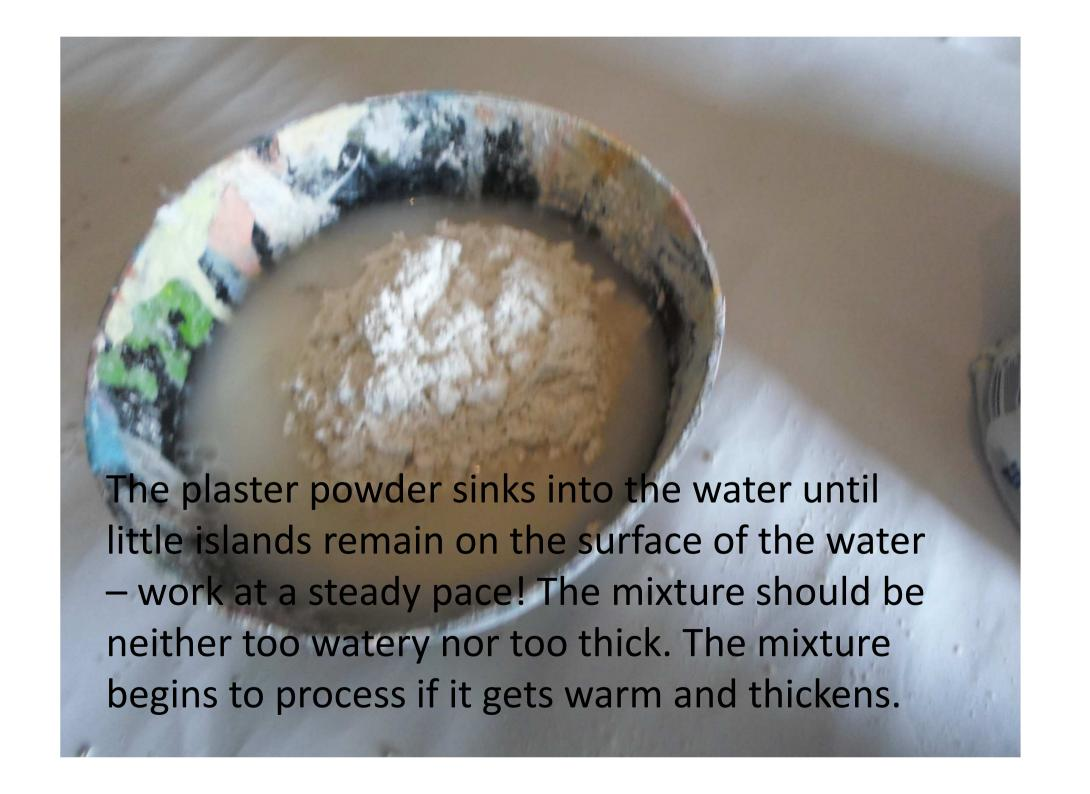
#### Material associated with memory:

pieces of written papers, old glasses, books, newspapers, old leather gloves, old watch......



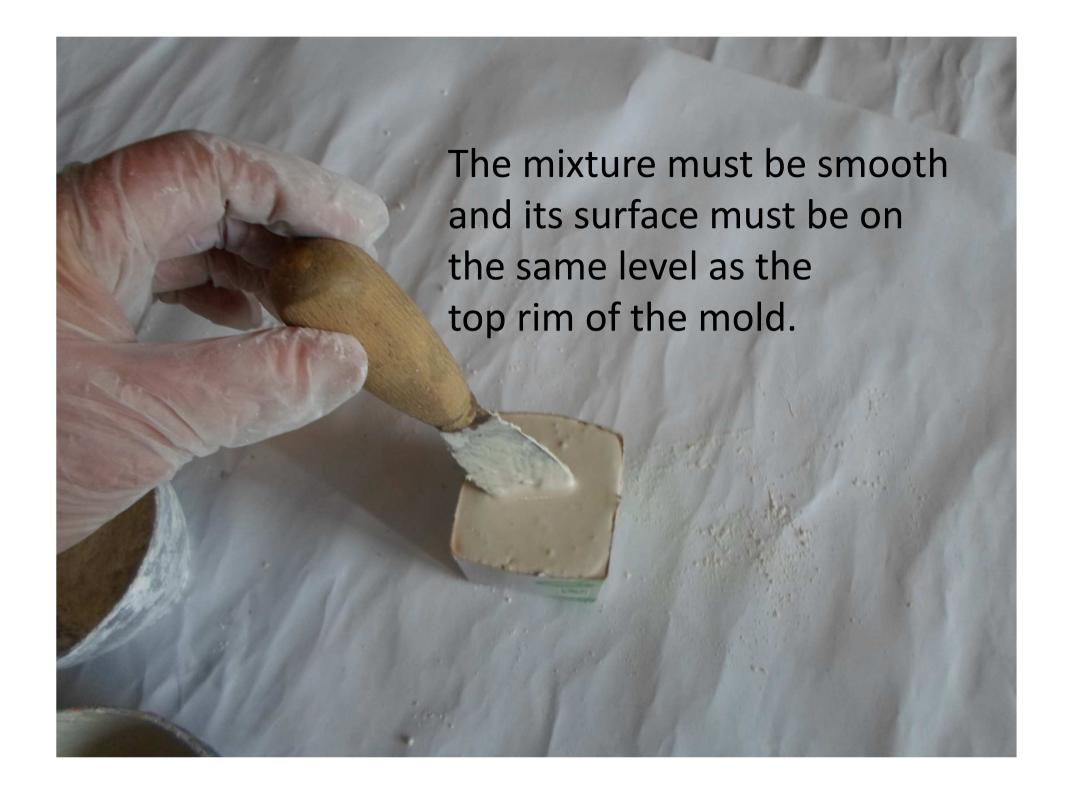




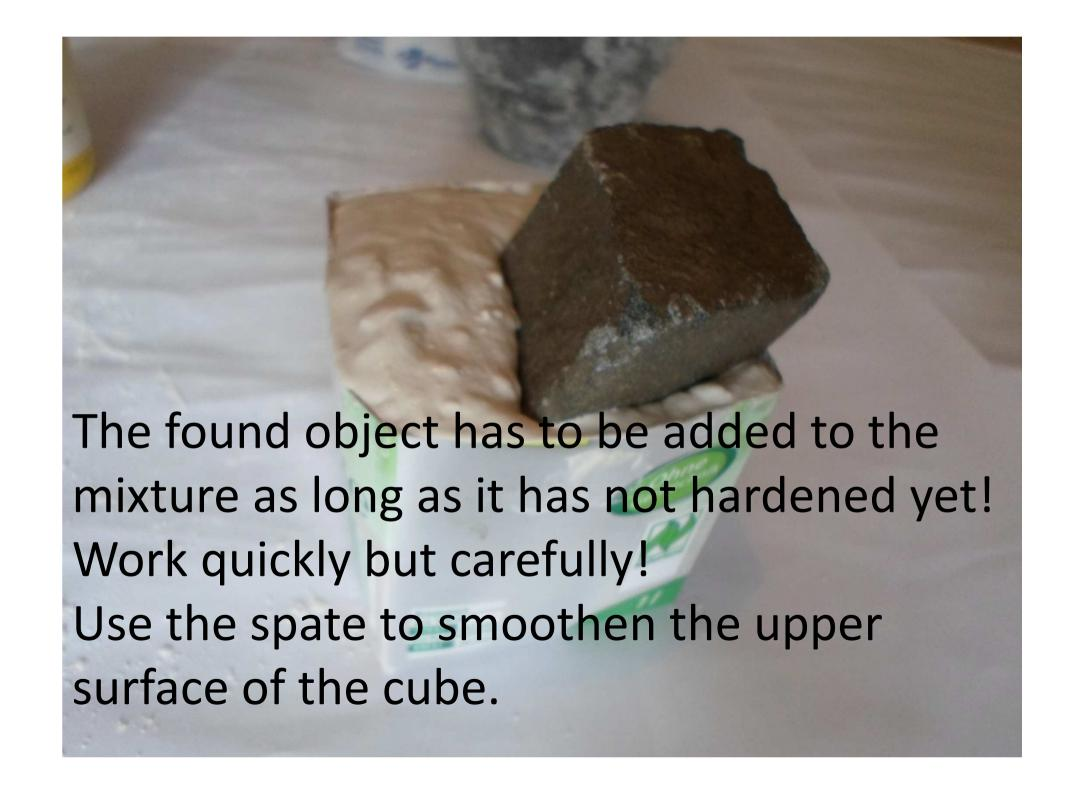
























#### Reflect the results:

Find a title for each object.

Describe the aesthetics:

contrasts of forms, colours,
sizes, surfaces, materials.

Take photos of your cube from different perspectives.

Combine your cube with two or three corresponding cubes.

Take a photo of it. Give it a title.



# Presenting our work as an environment

How could we arrange our objects as an environment in or around our school? Find different solutions by drawing sketches.

After we share our ideas in the plenum we can go to the chosen places, arrange the cubes and take some pictures.

## Writing a poem about our peace memorial

Instruction:

This poem is based on eleven words and five lines.

First line: one word (adjective)

Second line: two words (two further adjectives)

Third line: three words (what it is)

Fourth line: four words (where it is)

Fifth line: one word (sum)

#### Thank you!

### You did a great job!